


LIGHTING



WORKSTEAD







CAPTIVATING WARMTH AND ELEMENTAL FORM.

Workstead is an award-winning, multidisciplinary design studio established in 2009. Since its founding, Workstead has earned acclaim for one-of-a-kind projects and products that are comprehensive in vision and exacting in detail.

As visual statements and tactile objects, Workstead's luminaires embody longevity in design and construction. Just as humans are inherently drawn toward light, so Workstead's lighting design is inspired by the shapes and materials that have conveyed safety and social connection throughout history. Our products, skillfully fabricated in New York City, stand firmly within a legacy of captivating warmth and elemental form.

DESIGN

Our in-house design team creates lighting collections and custom lighting solutions for projects worldwide.

SALES & CLIENT SERVICES

Our Sales & Client Services team is available for expert guidance on lighting collections servicing Trade, Wholesale, and Direct channels.

MANUFACTURING

Our products are made-to-order in New York City. Each UL-listed light fixture is made and assembled by hand and comes with a robust guarantee.

TIMELESS IMPACT

Our products are functional and iconic, balancing a dialogue between past and present. Minimal in spirit, but flexible in use, our versatile collections can be found in shops, restaurants, hotels, and residences all over the world.



IN DEX

ARCHETYPE p. 14 BRICK p. 22 CANOPY p. 28 CHAMBER p. 34 COLUMN & BEAM p. 42 HIEROGLYPH p. 54 HOUSE p. 60 INDUSTRIAL p. 70 LODGE p. 80 ORBIT p. 94 PARK p. 112 SHADED p. 122 SIGNAL p. 132 TASK p. 144 TOWER p. 150




SIGNAL SHADED GLOBE VAULT SCONCE Brushed Nickel Woodland Silhouette





ARCHETYPE is a meditation on three graphic shapes referencing legendary modernist architecture; BLOCK, GABLE, and VAULT. Each fixture emits a delicate luminosity, highlighting its unique sculptural presence. This collection of sconces is an exploration of these seminal geometries. A sequence of interlocking cubist forms creates a relief-life composition in BLOCK. GABLE is inspired by modern and post-modern architectural forms, as seen in the celebrated work of Philip Johnson. VAULT takes its cues from the vaulted forms popularized by Mies Van Der Rohe and Louis Kahn.






17





SCONCE SCONCE Industrial Black Brushed Nickel

FINISHES



Hewn Brass

Industrial Black Brushed Nickel



BLOCK SCONCE

Made in the USA. UL Listed. Damp Rated upon request.

Dimensions

Overall Height – 10" Depth – 11" Width – 5" Length of Pull – 6"

Weight 10 lbs



GABLE SCONCE

Made in the USA. UL Listed. Damp Rated upon request.

Dimensions

Overall Height - 9" Depth - 11" Width - 5" Length of Pull - 6"

Weight 10 lbs

VAULT SCONCE


Made in the USA. UL Listed. Damp Rated upon request.



Dimensions

Overall Height – 6.5" Depth – 11" Width – 5" Length of Pull – 6"

Weight 10 lbs





BRI

A modern interpretation of classic vanity lighting, the BRICK collection celebrates the dialogue between the handmade and the serial. Cast earthenware bases frame matte opal globes for a flattering luminous glow. These hand glazed fixtures make a powerful statement either paired together or standing alone. These hand glazed fixtures make a powerful statement either paired together or standing alone.



SCONCE I SCONCE III Glazed White Glazed White



BODY FINISH



Glazed White

HARDWARE FINISH



White Enamel




BRICK I

Made in the USA. UL Listed. Damp Rated upon request.

Dimensions Overall Height – 5" Width – 5" Depth – 4

Weight 4 lbs



BRICK III

Made in the USA. UL Listed. Damp Rated upon request.


Dimensions

Overall Height – 15" Width – 5" Depth – 4

Weight 10 lbs







CANOPY deconstructs the conventional wall sconce into a series of expressed, geometric relationships. A conical shroud rises above a softly glowing bulb to present a bold, graphic statement. Featuring an integrated dimmer, this fixture creates an arc of diffused reflection perfect for bedside use.



White Enamel Black Enamel



CANOPY

SCONCE

Hewn Brass Brushed Nickel

BODY FINISHES



White Enamel

Brushed Nickel

CANOPY SCONCE




Made in the USA. UL Listed. Damp Rated upon request.

Dimensions

Shade Height - 8" Shade Diameter - 9" Backplate Diameter - 5" Overall Height - 12" Overall Depth - 12"

Weight

5 lbs





CHAM BER

The CHAMBER collection explores the concepts of enclosure and seriality, utilizing a series of metal shrouds that conceal or reveal light by degree. Square brass tubing supports a compact adjustable metal shade with monumental presence thanks to its materiality and symmetrical modulation.








CHAMBER

SCONCE SCONCE Hewn Brass Brushed Nickel



CHAMBER

PENDANT II PENDANT IV Hand Finished Bronze Hewn Brass



HARDWARE FINISHES



Hewn Brass

Hand Finished Bronze Brushed Nickel



CHAMBER TABLE LAMP

Made in the USA. UL Listed. Damp Rated upon request.

Dimensions

Overall Height – 14" Diameter of Shroud – 3" Depth – 5.25" Cord – 8'

Weight 5 lbs



CHAMBER SCONCE

Made in the USA. UL Listed. Damp Rated upon request.

Dimensions

Overall Height – 14" Depth – 5.75" Width – 5" Diameter of Shroud – 3" Diameter of Canopy – 5

Weight 10 lbs

CHAMBER PENDANT II

Custom heights available. Made in the USA. UL Listed. Damp Rated upon request.

Dimensions

Small – 24" OAH Medium – 36" OAH Large – 48" OAH Width – 8.75" Depth – 5" Canopy Diameter – 5" Custom Heights Available



15 lbs



CHAMBER PENDANT IV


Custom heights available. Made in the USA. UL Listed. Damp Rated upon request.

Dimensions

Small – 24" OAH Medium – 36" OAH Large – 48" OAH Width – 8.75" Depth – 8.75" Canopy Diameter – 5" Custom Heights Available

Weight







COL UNNS BEAM

COLUMN & BEAM expands our best-selling LODGE Collection, presenting a series of vertical and horizontal forms for the wall and ceiling. Each fixture is composed of a trio of wooden cylinders, nesting softly alongside one another to create a compact yet bold statement.



COLUMN



Natural Oak









NA





BODY FINISHES



Natural Oak

Painted Gray

HARDWARE FINISHES





Hewn Brass

Hand Finished Bronze Brushed Nickel

COLUMN SCONCE SMALL

Made in the USA. UL Listed. Damp Rated upon request.



Dimensions

Overall Height - 13" Depth - 7" Backplate Diameter - 5"

Weight 10 lbs



COLUMN SCONCE LARGE

Made in the USA. UL Listed. Damp Rated upon request.

Dimensions

Overall Height – 23" Depth – 7" Backplate Diameter – 5"

Weight

15 lbs

COLUMN PENDANT LARGE

Available in two standard overall heights. Custom dimensions available. Made in the USA. UL Listed. Damp Rated upon request.

Dimensions

Medium - 36" OAH Large - 48" OAH Fixture Length - 23" Width - 5" Custom Heights Available

Weight

15 lbs

BEAM PENDANT LARGE

Available in three standard overall heights. Custom dimensions available. Made in the USA. UL Listed. Damp Rated upon request.

Dimensions

Small – 24" OAH Medium – 36" OAH Large – 48" OAH Width – 6" Length – 23" Custom Heights Available

Weight

15 lbs



COLUMN PENDANT SMALL

Available in two standard overall heights. Custom heights available. Made in the USA. UL Listed. Damp Rated upon request.

Dimensions

Medium – 36" OAH Large – 48" OAH Fixture Length – 13" Width – 6" Custom Heights Available

Weight



BEAM PENDANT SMALL

Available in three standard overall heights. Custom heights available. Made in the USA. UL Listed. Damp Rated upon request.

Dimensions

Small – 24" OAH Medium – 36" OAH Large – 48" OAH Width – 6" Length – 13" Custom Heights Available





HIERO GLYPH

HIEROGLYPH is composed of nested wooden cylinders—the foundational elements of our popular and versatile LODGE collection. Available as a sconce or pendant, each 9-bulb fixture makes a striking luminous statement, referencing essential abstract forms of the De Stijl movement, and the figurative language from which the collection takes its name.



HIEROGLYPH

PENDANT SCONCE Painted White, Brushed Nickel, Beige Cloth Cord Painted White



HIEROGLYPH

BODY FINISHES



Natural Oak

Painted White

Painted Yellow

Painted Gray

HARDWARE FINISHES





Hewn Brass

Hand Finished Bronze

CORD FINISHES



Beige Cloth

Black Cloth

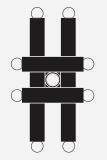
HIEROGLYPH PENDANT

Available with a cloth-covered cord or fixed metal rod in three standard overall heights. Custom heights available. Made in the USA. UL Listed. Damp Rated upon request.

Dimensions

Weight 20 lbs

Cord Option - 10' Cord Diameter - 1/4" Small - 24" OAH Medium - 36" OAH Large - 48" OAH Rod Diameter - 1/2" Fixture Depth - 10" Width - 14" Length - 24" Canopy Diameter - 5" Custom Heights Available



HIEROGLYPH SCONCE

Made in the USA. UL Listed. Damp Rated upon request.

Dimensions

Overall Fixture Height - 24" Overall Fixture Depth - 10" Width - 14" Backplate Diameter - 6"

Weight






HOUSE

The HOUSE collection is our take on the classic shaded fixture typology. Unexpectedly playful in spirit, the HOUSE Sconce is made modern thanks to an extended adjustable arm allowing the fixture to pivot and direct light. The HOUSE Cord pendants offer this iconic domestic form at two scales. The pendants feature a modern dropcord, a delicate brass drop-ball, and a doublesided woven fabric shade, which are subtle and impactful at either scale. Available in hewn brass with a natural linen shade, hardwired or plug-in.



HOUSE













HOUSE

BODY FINISHES



Hewn Brass

SHADE MATERIAL



Natural Linen

CORD FINISHES



Beige Cloth

HOUSE CORD PENDANT, SMALL

Made in the USA. UL Listed. Damp Rated upon request.

Dimensions

Cord Length - 8' Shade Height - 7" Shade Top Diameter - 4.5" Shade Bottom Diameter - 6.5" Backplate Diameter - 5" Overall Height - 8.5"

Weight

5 lbs



Made in the USA. UL Listed. Damp Rated upon request.

Dimensions

Shade Height - 7" Shade Top Diameter - 4.5" Shade Bottom Diameter - 6.5" Backplate Diameter - 5" Fixture Height - 12" Depth - 9" Optional Cord - 10'



Weight

5 lbs

HOUSE CORD PENDANT, LARGE

Made in the USA. UL Listed. Damp Rated upon request.

Dimensions

Cord Length – 8' Shade Height – 18" Shade Top Diameter – 12" Shade Bottom Diameter – 18" Backplate Diameter – 5" Overall Height – 28"

Weight





INDUS TRIAL

The INDUSTRIAL collection is the earliest and most elemental of Workstead's lighting. The Wall Lamp and Chandelier are composed of slender metal tubing, hand-cast adjustable clamps and cloth-covered cord. The pieces serve as moveable sculptures, re-centering the eye based on configuration. An elemental Pendant is similarly adjustable and incorporates a pivoting disk that directs and reflects light, exuding a minimal but playful spirit wherever it is used.



INDUSTRIAL


WALL LAMP PENDANT Industrial Black Hewn Brass











INDUSTRIAL

INDUSTRIAL


CHANDELIER

Hewn Brass



INDUSTRIAL

BODY FINISHES



Hewn Brass

Industrial Black

CORD FINISHES



Beige Cloth

Black Cloth

INDUSTRIAL WALL LAMP

Custom dimensions available. Made in the USA. UL Listed. Damp Rated upon request. Available hardwired or plug-in.

Dimensions

Fixed Arm – 18" Adjustable Arm – 24" Shade – 10" Backplate Diameter – 5.25" Cord – 10'

Weight 6 lbs

INDUSTRIAL CHANDELIER

Assembled horizontally, it hangs 30" from the ceiling. Vertically, it can range from 30" to 60". Made in the USA. UL Listed. Damp Rated upon request.

Dimensions

Vertical Stem – 30" Horizontal Arms – 30" Canopy Diameter – 5.25" Adjustable Overall Height – 30"–60"

Weight

13 lbs

INDUSTRIAL PENDANT

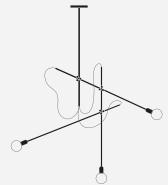
Available in three standard overall heights. Custom heights available. Made in the USA. UL Listed. Damp Rated upon request.

Dimensions

Small – 24" OAH Medium – 36" OAH Large – 48" OAH Disc – 10" Custom Heights Available

Weight

4 lbs





DGE

The LODGE collection embodies the convergence of two architectural concepts: structure and network. Available in flush mount, three pendants, three chandeliers and four sconces, each fixture's structural framing is made of hand-turned oak, with a network of electrified components rendered in refined metal hardware, the collection exhibits a versatile assortment of gestures.



LODGE

SCONCE LINEAR SCONCE Oxidized Oak, Blackened Steel Natural Oak, Hewn Brass









Natural Oak, Hewn Brass Natural Oak, Hewn Brass





LODGE







BODY FINISHES



Natural Oak

Painted Yellow

HARDWARE FINISHES





Hewn Brass


Hand Finished Bronze

CORD FINISHES



Beige Cloth

Black Cloth





LODGE DOUBLE SCONCE

Made in the USA. UL Listed. Damp Rated upon request.

Dimensions

ADA Compliant Cylinder Height – 10" Overall Height – 13" Cylinder Diameter – 2.5" Canopy Diameter – 5" Depth – 4"

Weight 8 lbs

LODGE LINEAR SCONCE

Made in the USA. UL Listed. Damp Rated upon request.

Dimensions

ADA Compliant Cylinder Height – 20" Overall Height – 23" Cylinder Diameter – 2.5" Canopy Diameter – 5" Depth – 4"

Weight 8 lbs

FLUSH MOUNT

Made in the USA. UL Listed. Damp Rated upon request.

Dimensions

Cylinder Height – 10" Cylinder Diameter – 2.5" Canopy Diameter – 5" Overall Height – 13.25"

Weight 6 lbs



LODGE EXTENSION SCONCE

Made in the USA. UL Listed. Damp Rated upon request.

Dimensions

Cylinder Height – 10" Overall Height – 11.5" Cylinder Diameter – 2.5" Canopy Diameter – 5" Depth – 8"

Weight

8 lbs

LODGE SCONCE

Made in the USA. UL Listed. Damp Rated upon request.

Dimensions

Cylinder Height – 10" Overall Height – 12" Cylinder Diameter – 2.5" Backplate Diameter – 5" Depth – 3.75" ADA Compliant

Weight

6 lbs

LODGE PENDANT

Custom heights available. Made in the USA. UL Listed. Damp Rated upon request.

Dimensions

Small – 24" OAH Medium – 36" OAH Large – 48" OAH Canopy Diameter – 6" Custom Heights Available

Weight 15 lbs





LODGE CORD PENDANT SMALL

Made in the USA. UL Listed. Damp Rated upon request.

Dimensions

Cord Length – 8' Cylinder Height – 10" Cylinder Diameter – 2.5" Canopy Diameter – 5" Overall Height – 12"

Weight

6 lbs

LODGE CHANDELIER II

Custom dimensions available. Made in the USA. UL Listed. Damp Rated upon request.

Dimensions

Overall Height – 30" Width – 47.75" Canopy Diameter – 5" Custom Dimensions Available

Weight 10 lbs

LODGE CHANDELIER V

Available in three standard overall height. Custom dimensions available. Made in the USA. UL Listed. Damp Rated upon request.

Dimensions

Overall Height – 30" Width – 36" Canopy Diameter – 5" Custom Heights Available

Weight

20 lbs

LODGE CORD PENDANT LARGE

Made in the USA. UL Listed. Damp Rated upon request.

Dimensions

Cord Length – 8' Cylinder Height – 20" Cylinder Diameter – 2.5" Canopy Diameter – 5" Overall Height – 21.5"

Weight

8 lbs

LODGE CHANDELIER III

Custom dimensions available. Made in the USA. UL Listed. Damp Rated upon request.

Dimensions

Overall Height - 28" Width - 37" Custom Dimensions Available

Weight

15 lbs









BIT

The fixtures in the ORBIT series embody a modern interpretation of early American candle holders, radiating a warm glow from a single point of light. The collection features two highly adjustable pieces with the ability to direct or deflect light by rotating a spun metal dish. Three additional sconces, two pendants, one table lamp, and one chandelier round out the collection exploring the scale and sculptural qualities of this celestial form.



Brushed Nickel Hand Finished Bronze





TABLE LAMP ADA SCONCE

Hewn Brass Hand Finished Bronze


























HARDWARE FINISHES




Hewn Brass

Hand Finished Bronze Brushed Nickel

BASE FINISH



Carrara Marble



ORBIT CORD PENDANT

Made in the USA. UL Listed. Damp Rated upon request.

Dimensions

Fixture Height – 7" Fixture Diameter – 6" Cord Length – 8'

Weight 4 lbs



ORBIT SOLO

Made in the USA. UL Listed. Damp Rated upon request.



Dimensions

Overall Height – 7.5" Dish Diameter – 7" Backplate Diameter – 5" Depth – 8"

Weight 4 lbs

HELIOS CORD PENDANT

Made in the USA. UL Listed. Damp Rated upon request.

Dimensions Fixture Height - 9" Fixture Diameter - 12" Cord Length - 8'

Weight 4 lbs

ORBIT SCONCE

Made in the USA. UL Listed. Damp Rated upon request. Available hardwired or plug-in.

Dimensions

Overall Height - 12" Max Overall Depth - 12" Max Width - 7.75" Disc - 7" Backplate Diameter - 5"

Weight

4 lbs

ORBIT ADA SCONCE

Made in the USA. UL Listed. Damp Rated upon request.

Dimensions

Overall Height - 9" Dish Diameter - 7" Backplate Diameter - 5" Depth - 4"

Weight 4 lbs

ORBIT CHANDELIER

Available in three standard overall heights. Custom heights available. Made in the USA. UL Listed. Damp Rated upon request.

Dimensions

Small - 24" OAH Medium - 36" OAH Large - 48" OAH Width - 23" Depth - 19" Canopy Diameter - 5"

Weight 15 lbs



ORBIT SCONCE Plug-in

Made in the USA. UL Listed. Damp Rated upon request.

Dimensions

Overall Height - 12" Max Depth - 12" Max Width - 7.75" Disc Diameter - 7" Backplate Diameter - 5" Cord Length - 10'

Weight

4 lbs

HELIOS ADA SCONCE

Made in the USA. UL Listed. Damp Rated upon request.

Dimensions

Overall Height - 13" Dish Diameter - 12" Backplate Diameter - 5" Depth - 4"

Weight 5 lbs

HELIOS TABLE LAMP

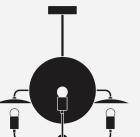
Made in the USA. UL Listed. Damp Rated upon request.

Dimensions

Height - 17.5" Disc - 12" Base - 4" Cord - 10'

Weight 4 lbs













PARK

The PARK series references modernist porcelain lighting of the pre-war era. The fixtures incorporate hand-blown milk glass shades, gleaming enamel bases and delicate metal rods. The versatile series includes four wall sconces, three of which can also be utilized as flush mounts.






Black Enamel White Enamel












BODY FINISHES



White Enamel

Black Enamel Brushed Aluminum

HARDWARE FINISHES





Hewn Brass

Hand Finished Bronze Bru

e Brushed Nickel

PARK I

Made in the USA. UL Listed. Damp Rated upon request.

Dimensions

Overall Height – 7" Diameter – 5.5" Depth – 6"

Weight

PARK III

Dimensions

Overall Height - 21.5"

Glass Height - 18"

Glass Width – 3.5" Fixture Body Width – 2.5"

Made in the USA. UL Listed.

Damp Rated upon request.

4 lbs



PARK II

Made in the USA. UL Listed. Damp Rated upon request.

Dimensions

Overall Height – 18" Glass Width – 6" Fixture Body Width – 2.4" Depth – 5"

Weight 8 lbs

PARK IV

Made in the USA. UL Listed. Damp Rated upon request.

Dimensions

Overall Height - 6" Diameter - 4.5"

Weight 6 lbs



Depth – 4" Weight

8 lbs





SHA DED

SHADED is a series of architectural lightboxes which take cues from the contours of Workstead's iconic ARCHETYPE collection. Three streamlined forms are paired with fabric from Schumacher's storied classics line or Natural Linen, and available with a delicate metal pull chain. SHADED VAULT conjures an arched allée, an illuminated pillar emerging from the wall. The structured geometry of SHADED BLOCK modernizes a rectangular form with an unexpectedly bold scale. SHADED GABLE features an angular crest draped in fabric, creating a minimalist sculptural statement.




SHADED

BLOCK SCONCE BLOCK SCONCE Floreana, Hewn Brass Natural Linen, Hewn Brass








VAULT SCONCE

Natural Linen, Hewn Brass Woodland Hills, Hewn Brass



SHADED

GABLE SCONCE GABLE SCONCE Rolling Hills, Hewn Brass Natural Linen, Hewn Brass





SHADE OPTIONS





Natural Linen


Rolling Hills

Floreana

Woodland Silhouette

HARDWARE FINISHES





Hand Finished Bronze Brushed Nickel

Hewn Brass

SHADED BLOCK SCONCE

Available without a pull chain. Made in the USA. UL Listed. Damp Rated upon Request.

Dimensions

Overall Height – 18" Height Including Chain – 24" Width – 6" Depth – 6.5"

Weight 6 lbs



SHADED GABLE SCONCE

Available without a pull chain. Made in the USA. UL Listed. Damp Rated upon Request.

Dimensions

Overall Height – 18" Height Including Chain – 24" Width – 6" Depth – 6.5"

Weight

6 lbs

SHADED VAULT SCONCE

Available without a pull chain. Made in the USA. UL Listed. Damp Rated upon Request.

Dimensions

Overall Height – 18" Height Including Chain – 24" Width – 6" Depth – 6.5"


Weight 6 lbs





SIG NAL

The SIGNAL collection is WORKSTEAD's answer to quintessential globe lighting, explored across five fixture types. Our take on this classic typology incorporates signature flourishes, including a handblown glass globe suspended by delicate metal pins, and a jewelry-like pull chain that invites interaction.














SIGNAL


PENDANT GLOBE Hewn Brass Hewn Brass







FINISHES



Hewn Brass

Hand Finished Bronze B

onze Brushed Nickel

SIGNAL SCONCE

Made in the USA. UL Listed. Damp Rated upon request.

Dimensions

Fixture Height – 9" Height Including Chain – 23" Globe Diameter – 6" Backplate Diameter – 9"

Weight 6 lbs

SIGNAL PENDANT

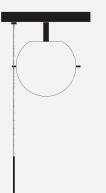
Rated upon request.

Dimensions

Available in three standard overall

heights. Custom heights available.

Made in the USA. UL Listed. Damp



SIGNAL FLUSH MOUNT

Made in the USA. UL Listed. Damp Rated upon request.

Dimensions

Fixture Height – 8" Height Including Chain – 18" Globe Diameter– 6" Canopy Diameter – 9"

Weight 10 lbs

SIGNAL GLOBE

Available in three standard overall heights. Made in the USA. UL Listed. Damp Rated upon request.

Dimensions

Small - 36" OAH Medium - 48" OAH Large - 72" OAH Globe - 14" Canopy - 18"

Weight

25 lbs





Weight 8 lbs

SIGNAL SOLO

Made in the USA. UL Listed. Damp Rated upon request.

Custom Heights Available

Dimensions

Overall Height – 7.5" Globe Diameter – 6" Depth – 8.5" Backplate Diameter – 5"

Weight 5 lbs






TASK


TASK distills the concept of task lighting into its fundamental parts—fulcrum, armature, and lamp. A sequence of concentric spheres are calibrated for physical and visual balance. The rotund, cannonball-

like base allows the arm to glide up-and-down or sideto-side, while the shade can be pivoted for diffused or directional light. Featuring an integrated dimmer knob. Also available as a plug-in.





BODY FINISH



Industrial Black

TASK




Made in the USA. UL Listed. Damp Rated upon request. Available hardwired or plug-in.

Dimensions

Overall Length – 32" Backplate Diameter – 6.5" Shade Diameter – 5.5" Optional Cord – 10'

Weight

10 lbs





TO WER

TOWER is a monumental yet serene study of turned wooden cylinders. Sleek wooden forms provide a grand framework for a cluster of glowing porcelain bulbs. Available as a single pendant or as a quartet of adjacent cylinders these pendants provide both down and side light. TOWER is suspended by a cloth-covered cord and is also available with a fixed metal down-rod in three standard overall heights. Custom heights available.



PENDANT I PENDANT IV









-1-



155

BODY FINISHES



Natural Oak

Painted White

Painted Yellow

Painted Gray

HARDWARE FINISHES





Hewn Brass

Hand Finished Bronze

CORD FINISHES



Beige Cloth

Black Cloth

TOWER PENDANT I

Also available with a fixed metal down-rod in three standard overall heights. Custom heights available. Made in the USA. UL

Listed. Damp Rated upon request.

Dimensions

Cord Option – 10' Rod Option – Small – 24" OAH Medium – 36" OAH Large – 48" OAH Cylinder Height – 18" Cylinder Width – 4" Canopy Diameter – 5" Custom Heights Available



9 Ibs

TOWER PENDANT IV

Available in three standard overall height. Custom dimensions available. Made in the USA. UL Listed. Damp Rated upon request.

Dimensions

Small – 24" Medium – 36" Large – 48" Cylinder Height – 18" Width – 8" Canopy Diameter – 5" Custom Heights Available

Weight

36 lbs







For client services, pricelist, and partnership support, please email shop@workstead.com.

workstead.com

420 Warren St Hudson NY 12534